# temperature





35 Vantage Point Drive // Rochester, NY 14624 // Call 1.800.800.5001

# Easy Temperature Calibrator

# **ETC-series**



Heats up by up to 100°C / 212°F per minute and completes a full dualpoint test in less than 10 minutes, including stability time; timesavings at your fingertips! The ETC- series is designed for field testing of temperature measurement devices.

The small size and light weight make it a perfect instrument to verify sensors in difficult to reach places.

All JOFRA ETC units have many of the same useful and timesaving features offered in the more advanced JOFRA dry-block series.

Designed for people who perform tests and verifications of temperature sensing devices in the field. This instrument is ideal when time is a critical factor and the highest accuracy is not a critical factor.

Reduced size and weight are important considerations because the unit is able to fit into a tool box or instrument carrying case and can be used for sensors that are difficult to access.

One-key-one-function user interface provides immediate access to setting the temperature and the auto-step timesaving function. There is no need for manipulation of sophisticated menus.

The Stability indicator provides audible and visual prompts when the temperature is stable. This function also includes a 3 minute countdown before the stable condition.

Stainless steel and rubber side panels make the instrument suitable for many years of faithful duty in an industrial environment.

### **Temperature ranges**

ETC-125 A -10 to 125°C / 14 to 257°F ETC-400 A 28 to 400°C / 82 to 752°F ETC-400 R 28 to 400°C / 82 to 752°F

#### **Fast calibration saves money**

Heats up as quickly as 100°C / 212°F per minute and stabilizes in just 3 minutes. Completes a 2-point test in less than 10 minutes

### **Extreme flexibility**

The small size makes it perfect to store in a tool box and to check temperature sensors that are difficult to access

### Fully-featured despite the small size

The multi-information display shows actual and set temperatures, a stability indicator, and a stability countdown timer

#### **Timesaving features**

Fast one-key-one-function access to set the temperature and the auto-stepping function

### **Documentation made easy**

RS232 communication interface and JOFRACAL calibration software are part of the ready-to-use standard delivery

# **Easy IR calibration**

Standard delivery of the ETC-400 R includes JOFRA IR-LAB software enabling the user to calibrate IR thermometers with a fixed emission factor setting

#### Complete marine program

Part of a complete program of marine approved temperature, pressure and signal calibrators; including temperature sensors

ISO 9001 Manufacturer

Specification Sheet, SS-ETC





#### ETC-400 R for infrared thermometers

The ETC-400 R is designed for optimum speed in connection with calibration of infrared thermometers. The 36 mm target provides the optimum size for reliable calibration of infrared thermometers in the process industry as it is designed for high accuracy and long-term stability while maintaining speed.

With regard to the coating of the target it has been especially designed for space technology applications, which secure long time performance under high temperature influence. In combination with the shape of the target it ensures the emissivity of 0.96.

If higher accuracy is required, and for recalibration, a 3 mm external JOFRA STS reference probe can be placed under the surface of the target.



# Super fast heating - ETC-400 A dry-block

The ETC-400 A is designed for optimum speed. The heating block is built around a highly efficient heating element. The insertion holes for the temperature device under test are located around this element. To reduce mass and increase effectiveness, there is no removable insertion tube; the holes are drilled directly into the block. The minimal mass offers an extremely fast heating and cooling time. The different layouts also make it possible to use an external JOFRA STS reference probe during the calibration. Choose the combination of holes that best suits your needs from our various design combinations.


If your application requires a dry-block that can handle large sensors or more than one sensor at a time, we offer several other JOFRA dry-block calibrators that can meet your needs.

# Cooling and heating - ETC-125 A dry-block

The ETC-125 A is a simple yet effective tool for verifying temperature instruments that also require references below ambient temperatures: e.g. air-conditioning and cold counters. The predrilled holes allow the use of an insertion tube in the largest bore. This increases the flexibility to match many sensor-under-test sizes.

#### Easy-to-use, intuitive operation

All instrument controls are accessed directly from the front panel. The main functions on the ETC series are designed with one-key-one-function logic. This means that there are no difficult multiple keystrokes to remember to access primary functions. The easy-to-read, backlit display features dedicated icons, which help in identifying instrument conditions and operational steps.



#### Set temperature

The "Up" and "Down" arrow keys allow the user to set the exact temperature desired with a resolution of 0.1°C or °F.

#### Instrument setups

The ETC-series stores the complete instrument setup, including: engineering units, stability criteria, resolution, auto-step settings, and maximum temperature.

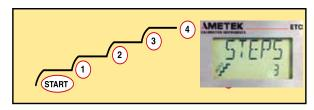
#### Stability indicator

The bold checkmark on the display indicates that the calibrator has reached the desired set temperature and is stable. The operator may change the stability criteria and establish a greater level of confidence in the calibration results as desired. A convenient countdown timer is activated three minutes before the unit reaches stability. This prompts you to be prepared to record results.



#### **Auto-stepping**

This feature saves time. The operator may stay in the control room, or another remote location, monitoring the output from the sensor-under-test while the ETC- series calibrator is placed in the process and automatically changes the temperature using a programmed step value and rate. Up to 9 different temperature steps may be programmed, including the hold time for each step. This feature is also ideal for burning-in new sensors prior to installation; this minimizes initial drift and allows for initial testing. It is also useful for testing temperature data loggers.



#### **Maximum temperature**

From the setup menu, you can select a lower maximum temperature limit for the calibrator. This function prevents damage to the sensor-under-test caused by the application of excessive temperatures.

### Re-calibration/adjustments made easy

The ETC- series has a very easy and straightforward procedure for re-calibration/adjustment. There is no need for a screwdriver or PC software. The only thing you need is a reliable reference thermometer. Place the probe in the calibrator and follow the instructions on the display.



Use the ETC calibrator with JOFRACAL calibration software

#### JOFRA IR-LAB software for the ETC-400 R

As an extra feature the ETC-400 R will be delivered with a small mathematical program, which will constitute a powerful tool together with the calibrator. The program enables you to calculate at which temperatures you need to calibrate, if your IR thermometer is either locked to a fixed emission factor or if you just want to calibrate your thermometer at a certain emission factor. The program facilitates the whole issue of correcting settings of emission factors and temperatures.

The calibration surface of the JOFRA ETC-400 R IR calibrator has an emission factor of 0,96. If your IR-thermometer is using a different emission factor than 0.96, the result will be a faulty temperature reading on your IR thermometer. However if your IR thermometer is using an emission factor of 0.95 or 0.98 – a helpfull diagram is part of the standard delivery.

Example: Your thermometer is locked to an emission factor of 0,98 and you have set the JOFRA ETC-400 R to 300°C. The diagram indicates that 3,9°C must be subtracted from the calibrator temperature, to obtain the "true" IR thermometer reading (296,1°C).

If you are working with IR thermometers where the emission factor is different than 0.95, 0.96 or 0.98, or other parameters differ from "standard", use the PC program JOFRA IR-Lab. The JOFRA IR-Lab program allows you to type in various emission factors, in order to get a "true" temperature readout on your thermometer or the other way around - what is the true surface temperature of the calibrator. But the IR-Lab will do more than that; it allows you to calculate "true" temperatures in simulated surroundings that approximate your actual test environments.

#### Calibration of up to 24 sensors with JOFRA ASM

Using the JOFRA ETC series together with the ASM Advanced Signal Multi-scanner offers a great time-saving automatic solution to calibrate multiple temperature sensors at the same time.

The ASM series is an eight channel scanner controlled by JOFRACAL software on a PC. Up to 3 ASM units can be stacked to calibrate up to 24 sensors at the same time. It can handle signals from 2-, 3- and 4 wire RTD's, TC's, transmitters, thermisters, temperature switches and voltage.





# **JOFRACAL CALIBRATION SOFTWARE**

JOFRACAL calibration software ensures easy calibration of RTD's, thermocouples, transmitters, thermoswithes, pressure gauges and pressure switches. JOFRACAL can be used with JOFRA DPC-500, APC, CPC and IPI pressure calibrators, all JOFRA temperature calibrators, as well as JOFRA AMC900, ASC300 multi signal calibrator and ASM-800 signal multi scanner.




JOFRACAL calibration software may also be used for manual calibrations, as it can be set up to accept manual entry of calibration data together with other liquid baths, ice points or dry-block heat sources.

The calibration data collected may be stored on a PC for later recall or analysis. The calibrator stores the calibration procedure and may be taken out to the process site without using a personal computer.

Once all calibrations are completed, the data may be uploaded to the JOFRACAL calibration software for post-processing and printing of certificates. The calibration data collected may be stored on the personal computer for later recall or analysis.

The JOFRACAL temperature calibration software may be donwloaded at www.jofra.com



### **JOFRACAL** software

Minimum hardware requirements for JOFRACAL calibration software.

- INTEL<sup>TM</sup> 486 processor
- (PENTIUM<sup>TM</sup> 800 MHz recommended)
- 32 MB RAM (64 MB recommended)
- 80 MB free disk space on hard disk prior to installation
- Standard VGA (800 x 600, 16 colors) compatible screen
- (1024 x 786, 256 colors recommended)
- CD-ROM drive for installation of the program
- 1 free RS232 serial port

### STANDARD DELIVERY

- JOFRA ETC dry-block calibrator
- Traceable calibration certificate temperature performance
- JOFRACAL calibration software
- User and reference manual
- Mains power cable
- Shoulder strap
- RS232 cable
- 1 x predrilled insertion tube (ETC-125 A only)
- Tool for insertion tubes (ETC-125 A only)
- Carrying case (ETC-400 R only) 1)
- JOFRA IR-LAB calibration software (ETC-400 R only)
- Emissivity table (ETC-400 R only)

1) The ETC-400 R is delivered with a carrying case as standard because it is important to keep dust away from the surface of the target on the ETC-400 R. The reason being that a clean surface is important to keep the emissivity and thereby the accuracy. The carrying case is optional for ETC-400 A and ETC-125 A.

#### **ACCESSORIES**

122832 60F174	Cleaning Brushes - 4 mm - Package of 3 pcs Cleaning Brushes - 6 mm - Package of 3 pcs
122822	Cleaning Brushes - 8 mm - Package of 3 pcs
125002 124094	Edgeport Converter with 4 pcs of RS232 ports Carrying Case for ETC Series

# Carrying case (Optional for ETC-125/400 A) - 124094

The optional protective carrying case ensures safe transportation and storage of the instrument and all associated equipment.





# **FUNCTIONAL SPECIFICATIONS**

Temperature range @ ambient temp. 23°C / 73°F
ETC-125 A  Maximum
Resolution (user-selectable)
Selectable1° or 0.1°
Heating time
ETC-125 A -10 to 23°C / 14 to 73°F
ETC-400 A / R 28 to 200°C / 82 to 392°F2 minutes 200 to 400°C / 392 to 752°F3 minutes
Cooling time
ETC-125 A  125 to 100°C / 257 to 212°F
ETC-400 A 400 to 200°C / 752 to 392°F
ETC-400 R 400 to 200°C / 752 to 392°F9 minutes 200 to 50°C / 392 to 122°F24 minutes
Stability
$\begin{array}{cccccccccccccccccccccccccccccccccccc$
Measured after the stability indicator has been on for 10 minutes. Measuring time is 30 minutes.
Time to stability (approximate)  All models
Accuracy
ETC-125 A

ET	C-400 R ±0.5°C / ±0.9°F <sup>2</sup> )
ET	C-400 R incl. emissivity
	±0.4% rdg ±1°C / ±0.4% rdg. ±1.8°F
1)	Specification when using the internal reference. (Load 4 mm

- OD reference probe in the center of the insert).
- 2) Specification when using the internal reference. (Load 3 mm OD reference probe).

Immersion depth
ETC-125 A (insulation included)
Mains specifications
Voltage ETC-125 A Multivoltage 115VAC and 230VAC
Voltage ETC-400 A/R 115V(90-127) or 230V(180-254)
Frequency ETC-125 A47 - 63 Hz
Frequency ETC-400 A/R45 - 65 Hz
Power consumption (max.) ETC-125 A75 VA
Power consumption (max.) ETC-400 A/R350 W

KEY FEATURES
Auto stepping
Programmable
Multi-information display
Stability indicator
Training mode (heating/cooling block disabled)
Simulation of all functions
Service facilities
Adjustment of the unit from the keypad
Setup facilities
Stability criteria: Extra time before "stable indication" is shown
Display resolution

Maximum temperature ......Any value within range



# **PHYSICAL SPECIFICATIONS**

#### **Instrument dimensions**

ETC-125 A, ETC-400 A and ETC-400 R L  $\times$  W  $\times$  H: ......172  $\times$  72  $\times$  182 mm / 6.8  $\times$  2.8  $\times$  7.2 in

### Instrument weight

ETC-125 A	1.8 kg / 3.9 lb
ETC-400 A	<u> </u>
ETC-400 R	1.7 kg / 3.7 lb

# Shipping (including shipping cargo box)

ETC-125 A: ETC-400 A: ETC-400 R	2.8 kg / 6.2 lb
Size, L × W × H: ETC-125 A / 400 A:	

......  $345 \times 235 \times 135 \text{ mm} / 13.6 \times 9.3 \times 5.3 \text{ in}$ 

ETC-400 R .......425 x 320 x 165 mm / 16.7 x 12.5 x 6.5 in

Miscellaneous

Serial data interface	RS232
Operating temperature	0 to 40°C / 32 to 104°F
Storage temperature	
Humidity	
Protection class	
DNV Marine Approval, Certifica	ite noA-10384



# **INSERTS FOR ETC SERIES**

		Instru	ments
	Туре	ETC-125 A	ETC-400 A
5-pack, undrilled inserts	01 + 02	123939	N/A
Predrilled insert, metric 8 mm	01	123938	N/A
Predrilled insert, imperial 3/8 in	02	124045	N/A



Metric Type 01 (ETC-125 A)



Imperial Type 02 (ETC-125 A)



Metric Multi-hole Type 21 (ETC-400 A)



Imperial Multi-hole Type 11 (ETC-400 A)



Imperial Multi-hole Type 12 (ETC-400 A)



Type 51 ETC-400 R 36 mm (1.4 in) target



# **JOFRA STS-103 B**

It is not easy to make a good quality reference probe. The main requirement of a reference probe is stability. This means minimal drift as a function of operating time at the actual temperature. The less the probe drifts, the lower the measurement uncertainty.

Especially for the ETC-400 R calibrator JOFRA has designed a special 3 mm STS reference sensor, the STS-103 B. The sensor can be used as a reference sensor when a higher accuracy is required or for recalibration of the ETC-400 R. Due to the small immersion depth requirement of the sensor it can be placed under the surface of the target.

Dimensions		
Ref.	mm	inch
Α	150	5.91
В	3	0.12



# **ORDERING INFORMATION STS-103 B**

Orc	Order no.			Description Base model number
STS	STS103			Pt100 reference probe, 0°C to 400°C
	В			<b>Diameter of the probe</b> Overall diameter 3 mm
	150		0	Shape and length Straight probe, 150 mm (5.9 in)
			A B C	Cable length and termination Cable 0.5 m (1.6 ft.) + LEMO connector Cable 2 m (6.6 ft.) + LEMO connector Cable 2 m (6.6 ft.) + Banana plug connectors
			F G I	Calibration certificate  Accredited calibration certificate (standard)  NPL traceable calibration certificate  NIST traceable calibration certificate  No certificate - Annealed only  (Useless without calibration certificate / co-efficients)  Special calibration certificate

# STS103B150AH Sample order number

Reference Pt100 150 mm., cable length 0.5 m (1.6 ft.) with LEMO termination and accredited certificate

# **SPECIFICATIONS STS-103 B**

Temperature range
All probes50 to 400°C / -58 to 752°F
Accuracy
Hysteresis <sup>1)</sup> @0°C / 32°F
Sensing element
$\begin{tabular}{lllllllllllllllllllllllllllllllllll$
Minimum immersion depth
STS-103 B (3 mm / 0.12 in):40 mm / 1.6 in
Self-heating effect
0.06°C/mW / 0.108°F/mW
Response time
$ au_{0.5}  (50\%)$
Liquid in motion v=0.4m/s.
Electrical connections
Cable
Insulation resistance
@ 23°C / 73°F
Outer tube
Inconel 600
Operating conditions
(Probe, connection, and cable)
Shipping dimensions - including carrying case
L x W x H 750 x 140 x 140 mm / 29.5 x 5.5 x 5.5 in
Shipping weight including packing STS-103 B2 kg / 4.4 lb

### **STANDARD DELIVERY**

- JOFRA STS-103 B probe
- Cable according to order number
- Accredited certificate, points:
   -45, -20, 0, 50, 100, 200, 400°C
- · Plastic carrying case with foam insert
- User manual

#### ORDERING INFORMATION

Order no. ETC125A ETC400A ETC400R			Description Base model number ETC-125 A, -10 to 125°C / 14 to 257°F ETC-400 A, 28 to 400°C / 82 to 752°F ETC-400 R, 28 to 400°C / 82 to 752°C
	115 230 MUL		Power supply ETC-400 A/R only: 115 VAC, 50/60 Hz ETC-400 A/R only: 230 VAC, 50/60 Hz ETC-125 A only: Multi voltage 115 and 230 VAC
		A B C D E F G H -	Mains power cable type European, 230 V, USA/Canada, 115 V UK, 240 V South Africa, 220 V Italy, 220 V Australia, 240 V Denmark, 230 V Switzerland, 220 V Israel, 230 V
		01 02 11 12 21 51	Holes for sensor-under-test ETC125 A - Metric (12.5 mm, 6 mm, 4 mm, 8 mm) ETC125 A - Imperial (1/2 in, 3/8 in, 1/4 in, 5/32 in) ETC400 A - Imperial (1/16 in, 1/8 in, 5/32 in, 3/16 in, 1/4 in) ETC400 A - Imperial (1/16, 1/8 in, 3/16 in, 1/4 in, 3/8 in) ETC400 A - Metric (2 mm, 3 mm, 4 mm, 6 mm) ETC400 R
		E	Calibration certificate  NPL and NIST traceable calibration certificate (standard delivery)  Accredited calibration certificate (on quotation basis)
			Options C Carrying case (standard for ETC-400 R)

# ETC400A230A21EC Sample order number

JOFRA ETC-400 A series dry-block, 230 VAC power, European power cord, metric drilled multihole block, standard NPL/NIST traceable certificate and carrying case.



#### **AMETEK Calibration Instruments**

is one of the world's leading manufacturers and developers of calibration instruments for temperature, pressure and process signals as well as for temperature sensors both from a commercial and a technological point of view.

#### **JOFRA Temperature Instruments**

Portable precision thermometers. Dry-block and liquid bath calibrators: 5 series, with more than 25 models and temperature ranges from -90° to 1205°C / -130° to 2200°F. All featuring speed, portability, accuracy and advanced documenting functions with JOFRACAL calibration software.

#### **JOFRA Pressure Instruments**

Convenient electronic systems ranging from -25 mbar to 1000 bar (0.4 to 15,000 psi) - multiple choices of pressure ranges, pumps and accuracies, fully temperature-compensated for problem-free and accurate field use.

#### **JOFRA Signal Instruments**

Process signal measurement and simulation for easy control loop calibration and measurement tasks - from handheld field instruments to laboratory reference level bench top instruments.

### JOFRA / JF Marine Instruments

A complete range of calibration equipment for temperature, pressure and signal, approved for marine

#### **FP Temperature Sensors**

A complete range of temperature sensors for industrial and marine use.

#### M&G Pressure Testers

Pneumatic floating-ball or hydraulic piston dead weight testers with accuracies to 0.015% of reading.

#### M&G Pumps

Pressure generators from small pneumatic "bicycle" style pumps to hydraulic pumps generating up to 1,000 bar (15,000 psi).

...because calibration is a matter of confidence





35 Vantage Point Drive // Rochester, NY 14624 // Call 1.800.800.5001

Sales & Service:

Europe, Asia, Africa, Middle East and South America

Information in this document is subject to change without notice. ©2010, by AMETEK, Inc., www.ametek.com. All rights reserved.