[FM]

APPROVED

LOOK FOR THIS

AGENCY MARK ON

OUR PRODUCTS



Model IXLdp Ultra-Low **Differential Pressure Transmitter**



APPLICATIONS:

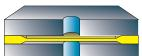
HVAC, fume hood control, lab/clean room pressurization, laminar flow, furnace/stack draft, leak detection, or pollution monitoring, medical equipment, fan tracking, filter monitoring and velocity measurements

FEATURES:

- Certified 0.25% and 0.5% accuracy
- 0.1"-200"-H₂O pressure ranges
- High overpressure protection
- FM approved for hazardous locations
- NEMA 4X metal construction
- Six types of output signals available
- 5:1 turndown option
- Variable dampening option
- · On-board voltage regulation allows use of lower cost, non-precise, unregulated power supply
- Hazardous environments

Featuring a highly reliable variable capacitance sensor using the patented Ashcroft® SiGlas™ sensor. This ultra-thin single crystal diaphragm provides inherent sensor repeatability and stability.

SENSOR CROSS SECTION



The silicon diaphragm sensor has no glues or other organics to contribute to drift or mechanical degradation over time.

The Ashcroft® Industrial IXLdp was designed for the measurement and control of very low pressure and flow in industrial and process plant environments. The Industrial IXLdp transmitter features a rugged NEMA 4X enclosure, built-in electrical terminal box isolated from the electronics and threaded process connections.

The Ashcroft IXLdp transmitter utilizes a state-of-the-art variable capacitance sensor with a glass-clad silicon chip. The Si-GlasTM technology combines the high sensitivity of a variable capacitance transducer with the repeatability of a micromachined, single-crystal silicon diaphragm.

The Si-Glas sensor is composed of sputtered metals and glass molecularly bonded to silicon. There are no epoxies or other organics in the sensor to contribute to drift or mechanical degradation over time.

All specifications are subject to change without notice. All sales subject to standard terms and conditions. @ Ashcroft Inc. 2009 04/09

PERFORMANCE SPECIFICATIONS

Ref. Temperature: 70°F ±2°F (21°C ±1°C)

Accuracy Class (of Span) Two Options: ±0.25%, ±0.5%

Includes non-linearity (Terminal Point Method), hysteresis, non-repeatability, zero offset and span setting errors. Stability - Max. Change (Span/year): ±0.25 %

Standard Ranges (Inches W.C.)

Unidirectional Ranges:

Differential or Gauge 0/ 50.00 0/0.100/2.00 0/10.00 0/0.25 0/2.50 0/15.00 0/100.00 0/0.50 0/3.00 0/20.00 0/150.00 0/1.00 0/5.00 0/25.00 0/200.00

Bidirectional Ranges:

Compound

±0.05 ± 3.00 ± 20.00 ± 5.00 ± 25.00 ±0.10 ±1.00 ±2.00 ± 50.00 ± 0.20 ±10.00 ±0.25 ±2.50 ±15.00 ±100.00

Custom Ranges:

Special range calibrations – see options

Response Time: Standard: 250ms

Optional variable damping (0-30 sec) – see options

ENVIRONMENTAL SPECIFICATIONS

Temperature Limits:

-40 to 210°F Storage:

Operating: -20 to 185°F (0-95% relative humidity)

Compensated: 0 to 160°F

Thermal Coefficients:

0.25% Acc. 0.5% Acc. ±0.02% Span/°F ±0.01% Span/°F SPAN ±0.01% Span/°F ±0.02% Span/°F

Vibration Sweep:

Less than 0.2% Span/g temporary effect 10-130 Hz

FUNCTIONAL SPECIFICATIONS

Overpressure Limits:

Proof differential pressure: 20 psid Burst differential pressure: 50 psid Maximum static (line) pressure: 100 psi Static pressure effect: less than 0.5% Span

Mounting Position Effect:

1"W.C. and higher 0.1% Span/g 0.25" up to 0.5" W.C. 0.5% Span/g 0.8% Span/g 0.1" W.C.

Note: Calibrated horizontally standard unless otherwise specified. Mounting Position Effect easily corrected with zero potentiometer.

ELECTRICAL SPECIFICATIONS

Power:
12-36Vdc

Output Signal is Independent of Power Supply Changes: 12-36 Vdc range without effect on

output signal

Reverse Wiring Protected

Internal Zero and Span: ±10% F.S. Adjustment Supply Current: 2.6mA typical for voltage output Warm-up Time:

Full specification: Less than one second

Fast Response, Turndown & Variable Dampening Optional



Model IXLdp Ultra-Low Pressure Differential Transducer/Transmitter

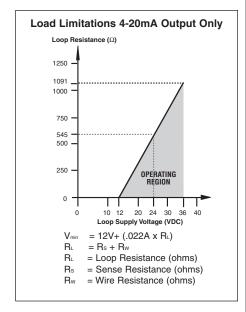
PHYSICAL SPECIFICATIONS

Enclosure:

NEMA 4X, 300 series stainless steel Process Connections: Two ¼ NPT female Electrical Connections: Two 1/2" female electrical conduit connections isolated from the electronics. Separate access cover for terminal connections

Media: Clean, dry and noncorrosive gas (consult

factory for use on other media) NOT FOR USE ON LIQUIDS



OPTIONS

(XX1) - Fast Response: 8 ms

(XX1) – Fast Nesponse: 6 ms (X41) – 5:1 Turndown (X1D) – Variable dampening (0-30 sec.)

(XNH) - Paper tag

(XCL) - Custom pressure range calibration

(XFM) – FM approval

· Consult factory on other pressure

range, temperature compensation, packaging variations or response times

Factory Mutual FM approvals*: Use "XFM" option Intrinsically Safe

Class I, II, III; Div. 1& 2 Groups A through G

When wired in accordance with Ashcroft drawings 71B241 (1-3)

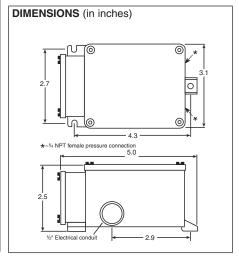
Non-Incendive:

Class I, Div. 2, Groups A, B, C, D

Suitable for Class II, Div. 2, Groups F, G

Class III

FM option (XFM) cannot be combined with options X41 or X1D.



How To Order

